Rani Mansuri*, Anupama Diwan, Harshit Kumar, Khashti Dangwal, Dharmender Yadav

ABSTRACT

Many skin diseases such as sunburn, pigmentation, wrinkles, dermatitis, urticaria, ageing, skin cancers and immune suppression are due to the extreme exposure to harmful sun radiations. The mere covering of skin through sunglasses, clothes or other external agents is not adequate protection method. Therefore, application of sunscreen is considered as one of the trendiest methods to get rid of the skin aging, sunburn and other related problem arises due to the exposure of ultraviolet radiation (UV) radiations. Sunscreen agents protect from the sun by absorbing the UV and visible sun rays. Herbs have been used in medicines and cosmetics from centuries and their potential to treat different skin diseases, to adorn and improve the skin appearance is well-known. The presented review article is concern with discussion on various plant derived chemicals acting as sunscreen agents such as squalene, peptides, and nucleotides etc and protecting mammalian skin. Herbs and herbal preparations have a high potential due to their antioxidant activity. Antioxidants such as vitamins (Vitamin C, Vitamin E), flavonoids, and phenolic acids play the main role in fighting against free radical species that are the main cause of numerous negative skin changes. Effective botanical antioxidant compounds are widely used in traditional medicine and include tocopherols, flavonoids, phenolic acids, nitrogen containing compounds (indoles, alkaloids, amines, and amino acids), and monoterpenes. Anthocyanin's, Proanthocyanidin, Quercetin, Anthranilate, Resveratrol, Apigenin, Silymarin, Curcumin, Carotenoids are well known plant derived active chemicals that have potential to absorb radiations. This review covers all essential aspects of potential of herbs as radioprotective agents and its prospects.

Key words: UV radiation, Škin diseases, Skin Cancer, Photoprotection, Phytochemicals, Herbal products, Sunscreen.

INTRODUCTION

Overexposure of sunlight is hazardous to human as it has many detrimental effects on eye, immune system as well as on the skin. There has been records of increase in skin cancer related data as a result of various outdoor activities.^[1] People heading towards beach in only their bath suit so due to extra exposure of sun sunburn happens experts also says that we can prevent skin cancer by 80% by means of avoiding the sun or by having the protective gear that can prevent sun exposure.^[2] As per WHO recommendation, it is essential to put sun screen of broader spectrum (SPF 15+) in plenty amount after popular outdoor activities like, playing, swimming or exercising.^[3,4] The goal of sunscreen formulation is to block UV rays and increase the protection against it.^[4] By not using sunscreen when in the sun can accelerate the skin disease like wrinkles, early aging and skin cancer.^[5] Approximately one out of five people in United States develop skin cancer in their lifetime. The major cause of these disease is exposure to UV radiations such as UV_{A} and UV_{B} . UV_{B} rays are responsible for sunburn^[6] whereas UV_A enter more deeper into tissues that is the main cause of premature aging.^[6,7] Physical barrier just scatter, reflect and block the UV radiation by using various accessories such as goggles, hat and full sleeve clothes. On the other hand the chemical sun blockers absorb the harmful radiations and shield the skin.^[8] Sunlight is essential for bodily functions like producing Vitamin D and maintaining your mood but too much exposure of sun can also be harmful.^[9]As per the drug and cosmetic act 1940 and the rule in 1945 "cosmetic" means any article intended to be rubbed, poured, sprinkled or sprayed on, or introduced into, or otherwise applied to the human body or any part thereof for cleansing, beautifying, promoting attractiveness, or altering the appearance,^[10,11] and includes any article intended for use as a component of cosmetic. A sunscreen contains more than one ingredient some provide protection against UV_A while some against UV_B^[11] Sunscreen are mainly rated and marketed by the sun protection factor (SPF) that measures the fraction of sunburn.^[12] More will be the SPF more will be the protection.^[13] The SPF can be described as the fraction of UV radiations needed to bring about nominal erythema on skin after application of sunscreen to the amount of energy needed to bring the same effect on skin without application of sunscreen.^[14] Earlier the values of SPF in the marketed sun screen were used to be <1,^[15] but nowadays the trend is not same. The

Cite this article: Mansuri R, Diwan A, Kumar H, Dangwal K, Yadav D. Potential of Natural Compounds as Sunscreen agents. Pharmacog Rev. 2021;15(29):47-56.

Rani Mansuri*, Anupama Diwan, Harshit Kumar, Khashti Dangwal, Dharmender Yaday

School of Pharmaceutical Sciences, Apeejay Stya University, Sohna-Palwal Road, Sohna, Gurgaon, Haryana, INDIA.

Correspondence

Dr. Rani Mansuri

School of Pharmaceutical Sciences, Apeejay Stya University, Sohna-Palwal Road, Sohna, Gurgaon-122103, Haryana, INDIA.

Phone no : +91 9773788394

E-mail: ranimansoori@gmail.com

- History
- Submission Date: 09-04-2021;
- Review completed: 05-05-2021;
- Accepted Date: 25-05-2021.

DOI : 10.5530/phrev.2021.15.5

Article Available online http://www.phcogrev.com/v15/i29

Copyright

© 2021 Phcog.Net. This is an openaccess article distributed under the terms of the Creative Commons Attribution 4.0 International license.



Nei

recent marketed sun screen are having SPF ranging from 15-20 or even higher up to 50.^[14] The main aim of applying sun screen is to protect skin from sun burn, and that looking in to the aim the value of SPF are maintained.^[16] Based on the skin types, skin is categorised as, skin type I- (skin that never tan but burn easily), skin type II (that readily burn and tan negligibly^[17] and skin type III (burn but tan readily). As per FDA, the chances of skin cancer can be prevented by applying sunscreen (SPF 15 or above) together with the use of physical barriers.^[14,15] If the SPF level is below 15 then the protection will be low, for average protection SPF should be from 15 to 29,^[18] for higher protection it should be from 30 to 49 and value above 50 is required for very high protection. In terms of percentage blockage of radiation, the range of SPF varies from SPF 15 (93% blockage) to SPF 30 (screen about 97%) and SPF 50 (98% blockage of UVB).^[19] Various synthetic and herbal forms of sunscreens are available in market. Many of the synthetic sunscreen agents such as oxybenzone, Octinoxate, Homosalate, nanoparticles, amino benzoic acid, Oxylisadimate, padimate O, or roxadimate are not free from adverse effects such as organ system toxicity, contact allergies, endocrine distruption, photoallergies, melanoma, reproductive toxicity, and can cause skin irritation, hormonal disruption and even skin cancer.^[20]

Herbal products have less side effects on skin than the synthetic one. Herbal sunscreens are non-toxic and non-irritant^[21] and therefore, the recent trend about the use of herbal products is increasing day by day beyond offering desired sun protection from harmful UV radiations.^[22] The herbal phytoconstituent adsorbent of the harmful rays with antioxidants property.^[23] Herbal phytoconstituents like flavonoids, terpenoids, antioxidant, amino acid and glycosides are used in making herbal sunscreen as shown in Figure 1. Most of these have been tested on animal models as well as in *in-vitro* system for their sun protective properties.^[24] In this paper we have attempted to spotlight the essential phytochemical constituent that have sun screening property and are able to protect the skin against the damaging radiation.

PHYTO-PHOTOPROTECTION

Phytoconstituents are very much popular now a days in cosmetic products as they not only prevent the exposure of harmful endogenous and exogenous agents but also protect from many skin diseases.^[25] Overexposure of sunlight can lead to the skin cancer and photoaging,^[26] which results in appearance of fine lines, wrinkles, loose of the elasticity of skin and hyperpigmentation mark can appear.^[27] Herbal extract can heal and soft the skin and also provide sunscreen effects.^[28] We have selected some phytoconstituent like resveratrol, quercetin, silymarin and Vitamin C that are not only good for skin conditioning but also considered good for the development of herbal cosmetic formulation that can diminish the probability of skin cancer and photoaging process.

Flavonoids

These are the secondary metabolites found in the plants and have potential of blocking harmful radiation by absorbing the sunlight in the ultraviolet region, also have antioxidant property and they modulate several signalling pathways.^[29] The presence of flower pigments is a distinguished feature of flavonoid in most of angiosperm families.^[30] However, they are not only found in flowers but are also found in all parts of plant. Flavanols are one of the most important categories of flavonoids which carry ketone group^[31] and it is also the foundation for proanthocyanin. It can be categorised in various sections according to the oxidation, the degree of unsaturation and the carbon of the ring C where the ring B is attached.^[31] Isoflavones are the flavonoid where ring B is attached at position 3 to the ring C.^[32] Neoflavanoids, are linked at to ring B at 4 position of ring C, whereas the compounds where attachment of both the ring occur at 2nd position, are classified in various

subcategories such as flavones, flavanonols, flavanols, catechin and its derivatives based on structural features of ring^[31] as shown in Figure 2.

Flavonoids are found in various vegetable, fruit, bark and root of some plants, flower, wine and tea. Flavonoids shows anti-mutagenic, anti-carcinogenic, anti-carcinogenic, antioxidative, anti-inflammatory actions.^[33] UV absorption spectrum of flavonoids has two maximum peaks of absorption, one between 240nm and 280nm and the other at 300-500nm so, they can be used in formulations to block UV_A and UV_B radiations. The plant extract of cinnamates and flavonoids is known for its potential to protect early aging caused by various external factors,^[29] antioxidant properties, absorption of UV rays, usefulness in cosmetics and action against the free radicals.^[24]

Quercetin is obtained from oak plant, that acts as natural inhibitors of auxin.^[3] Quercetin is a flavanol which is classified under six subclasses of flavonoid. The standard IUPAC nomenclature of quercetin is 3, 3,4, 5,7-pentahydroxy-2-phenylchromen-4-one or 3, 3,4,5,7-pentahydroxyflvanone, that indicate the presence of hydroxyl group at various positions of quercetin. It lacks the sugar attachment to aglycone part.^[34] Physically, it appears as brilliant citron yellow with needle shape crystal, which is highly soluble in alcohols and lipids, insoluble in cold water and very less soluble in hot water.^[35] The rich source of quercetin is apple, brassica, berries, grapes, seeds nuts flower, onion, tomatoes, shallots, tea capers, and many bark and leaves.^[36] It helps reduce the effects of free radical damage on skin from UV exposure, flavonoids can also provide a non-negligible level of photoprotection in UV_A range.^[37]

Apigenin is found in various fruit like apple, grapes and cherries, found in various herbs (clove, endive and German chamomile), vegetables (beans, leeks, onion, broccoli, celery, parsley) and beverages (wine and tea).^[38] Chemo preventive agents protects UV-induced skin cancer and also retard DNA damage in cell free system.

Silymarin extract is obtained from oldest herbal plant *S. marianum* seeds.^[40] Silymarin milk thistle is rich constituent of polyphenols.^[39] Silymarin is also used in cosmetic and dermatological preparation for its antioxidant's effects. It also has ability to reduce UV_B and chemical induced damage.^[23]

Terpenoids

Terpenoids or isoprenoids are diverse compounds that are composed of isoprene units (five carbon compound)^[41] that has various basic skeleton and functional groups. The term "terpene" and "terpenoid" are frequently interchanged. Sometime "terpenoids" are included in "terpene", and somewhere they are labelled as modified terpene.^[42] Leray stated that both of these terms should not be used interchangeably. Terpenes are the chemical constituents that possesses 10-15 carbon and terpenoids are terpenes that are modified by removal of methyl group in place of addition of oxygen to hydrocarbon.^[43] Depending upon the number of isoprene units terpenoids are categorised as mono, sesqui, di, tri with 2,3,4, and 6 isoprene unit respectively.^[44] Steroids, tocopherols, taxanes, artemisinins, ingenanes and cannabinoids are considered as six main class of terpenoids. Many terpenes have biological activities (against cancer, malaria, viral and bacterial diseases and inflammation).^[42] Cinnamate acid and its derivatives are found in plant-based food like, whole grains, vegetable and fruit. 3-phenylprop-2-enoic acid or tinzaparin or 3-phenylacrylic acid are the called as cinnamic acid. Other derivatives of this class are of cinnamyl alcohol, cinnamaldehyde and dihydrocinnamyl alcohol.^[45]Its derivatives in cosmetic in UV protection. Provide protection against UV light ranging from minimum photoprotection.^[46] It decreases undesirable effects of sunscreen of this class. Xanthin is found in big concentration in several green leaf vegetable, such as broccoli, spinach kale, cabbage and green mustard leaves etc.^[47] Zeaxanthin fraction

Major plants phytoconstituents with sun screening potential.					
Plant Name	Plant Parts	Major Constituents	Mode of Action	References	
Flavonoids					
Black carrot (<i>Daucus carota</i>)	Root	Anthocyanins-cyanidin, peonidin, pelargonidin.	Anthocyanins is the antioxidant activities and fortification against DNA injury, these composites being capable to detain hazardous free radicals as singlet oxygen $(1O_2)$, superoxide radical (O^{2-}) , hydroxyl radical (OH^-) and hydrogen peroxide (H_2O_2) , chemical groups that direct to lipid peroxidation of cell membranes.	[63]	
Marigold (Calendula officinalis)	Flowers	Apigenin	Apigenin effective in the prevention of UVA/UVB-induced skin carcinogenesis.	[64] [23]	
Cumin (Cuminum cyminum)	Fruit			[64]	
Peppermint (<i>Menthe piperita</i>)	Herbs				
Green and black tea (<i>Camellia sinensis</i>)	Leaves extract	 (-)-epigallocatechin- 3-gallate (EGCG), (-)-epigallocatechin (EGC), (-)-epicatechin-3-gallate 	 Topical green tea applied to human skin provide a photoprotective effect, reduced the number of sunburns cells, protecting epidermal Langerhans cells from UV damage, and reduced the DNA damage that formed after UV radiation. 	[65] [38]	
		(ECG), and (–)-epicatechin (EC), catechins	2. Black tea to the skin to soothe sunburn		
		(EC), catechins	3. Catechins help prevent and repair skin damage and may even help prevent chemical- and radiation- induced skin cancers.	[66]	
Grape seed (Vitis vinifera)	Seed extract	oligomeric proanthocyani- dins, Catechin, epicatechin, and taxifolin	*	[67]	
			2. Polyphenols that prevent the generation of reactive oxygen species which suggests an anti-aging action.	[68]	
Apple barriers	Fruit extract	Quercetin	1. Help reduce the effects of free radical damage on cells from UV exposure.	[69]	
(Malus domestica)			2. Flavonoids also provided a non-negligible level of photoprotec- tion in the UVA range		
Milk thistle (Silybum marianum)	Seed	Silymarin -flavonoid compound	 Silymarin can provide substantial protection against different stages of UVB-induced carcinogenesis, possibly via its strong antioxidant properties. 	[70]	
			2. Silymarin reduced UV-induced sunburn cell formation and apoptosis.	[25]	
			3. Silymarin treatment prevents UVB-induced immune suppression and oxidative stress <i>in vivo</i>	[71]	
Terpenoids					
Camphor	Wood and bark	Enzacamene	All the camphor-derived sunscreens dissipate the photon energy by	[72]	
(Cinnamomum camphor)		- 3-Benzylidene camphor - Benzylidene camphor	rin the campion derived subservers dissipate the photon energy by cis-trans isomerization. However, for Enfacement the quantum yield for this isomerization is only between 0.13-0.3. This low quantum yield means that other photochemical processes are also occurring	[/2]	
		camphor - Poly Acryl amido Methyl Benzylidene camphor			

Green, red and yellow plant	Fruit	Zeaxanthin, Canthaxanthin and bcarotene. Isoprenoids,	1. The crude extract and the zeaxanthin fraction were incorporated in a gel based sun protective formulation and analysed for the SPF and boot star rating.	[23]
		lycopene β-carotene, α-tocopherol, and selenium.	2. Oral administration of lycopene β -carotene, α -tocopherol, and selenium reported decreased UV-induced erythema, lipid peroxidation, and sunburn cell formation.	
Tabat barito	Leaves	Germanicol cinnamate.	1. Provided protection against UV light, ranging	[73]
(Ficus deltoid Jack)		Glyceryl esters of <i>p</i> -methoxycinnamic acid, 1,3-dipalmitoyl-2- <i>p</i> -methoxycinnamoyl- 1,2,3-propanetriol and 1,3-dioctanoyl-2- <i>p</i> - methoxycinnamoyl-1,2,3- propanetriol	from a minimum protection to ultra. 2. Increase substantivity and decrease eventual undesirable effects of sunscreens of this class	[74]
Krameria triandra (<i>Krameria</i>	Root extract	octyl methoxycinnamate, 15% neolignans	1. It absorbs slightly more UV light in the 340-380nm range than the organic sunscreen does	[75]
lappacea)			2. As topical antioxidants/radical scavengers against skin photodamage.	
			3. Antioxidant, photoprotective, cytoprotective effect, radical scavenger	
White Willow Bark And Wintergreen Leaves	Bark and leaves	Homomenthyl salicylate (homosalate), ethylhexyl salicylate (octyl salicylate) and trolamine salicylate, sopropylbenzyl salicylate, Triethanolamine salicylate Salicylic acid salts (potassium, sodium and triethanolamine).	 They have weak UVB absorbing properties and are generally used in combination with other chemical absorbing sunscreen agents. Octyl salicylate, are also used to help other UV filters mix into the sunscreen. 	[76]
Tea tree (<i>Melaleuca</i> <i>alternifolia</i>) oil	Leaves	terpinen-4-ol, 1,8-cineole,, alpha-terpineol, and gamma-terpinen.	It is an effective antiseptic, fungicide, and germicide. It is a popular component of many sunscreen formulations that relieve sunburn by increasing blood flow in capillaries, bringing nutrients to damaging	[23]
unernijonu) on		gamma terpinen.	skin	[77]
Walnut (Juglans regia)	fresh green shells	juglone (5-hydroxy-1,4- naphthoquinone), lawsone (2 -hydroxy-1,4- naphthoquinone), seven phenolic compound identified in walnut	 Aqueous extract has been shown to be particularly effective as a self-tanning sunscreen agent. Juglone- UV protection properties. Myricetin with antioxidant properties. 	[78]
		husk- ferulic acid, vanillic acid, coumaric acid, syringic acid, myricetin, and juglone.		[79]
Almond (Prunus dulcis)	fruit	Phenolic acid	The UVB protective property of this plant"s skin extract was tested.	
Antioxidants				
Amla (Emblica officinalis)	Fruit extract	1-O-Galloyl-β-D- glucose (β-glucogallin), β-Glucogallin	 Photoprotection efficacy due to its inhibitory effect on ultraviolet radiation. β-glucogallin can be the active principle which is significantly responsible for the photoprotection efficacy. Strong antioxidant activities against the UV penetration and anti- 	[79]
			aging.	

Mansuri, et al.: Pl	ytochemicals as Potential	Sunscreen Agents
---------------------	---------------------------	------------------

Lemon (Citrus limon)	Fruits and seed extract	Ascorbic acid (Vitamin C)	Vitamin C is capable of additive protection against acute UVB damage (sunburn cell formation) when combined with a UVB sunscreen.	[80]
Orange				
(Citrus sinensis)				
Mango				
(Mangifera indica)				
Red grapes (Vitis vinifera)	Grape skins	Resveratrol stilbene	1. Effects of resveratrol against ultraviolet radiation mediated oxidative stress and cutaneous damages including skin cancer	[81]
(viiis vinijera)		(3,5,4'-trihydroxystilbene) phytoalexin antioxidant. polyphenolic phytoalexin	 Topical application with resveratrol (both pre- and post-treatment) results in inhibition of UVB-induced tumor incidence and delay in the onset of skin tumorigenesis. 	[82] [25]
Broccoli	Fruit,	Retinol (vitamin A) and	1. It can serve as an antioxidant to improve product performance	[83]
Cantaloupe	Rhizomes and Leaf	palmitic acid	against the aging effects of UV exposure or to enhance the aesthetic qualities of sunscreen.	[84]
Squash	Lear			[85]
<i>Triticum vulgare</i> (wheat germ),	Seed, flower, fruit	(α-tocopherol), tocotrienol, linoleic acid	1. Alpha-tocopherol and tocotrienol—effectively reduce skin roughness, the length of facial lines, and the depth of wrinkles.	[86] [23]
<i>Helianthus annuus</i> (sunflower)			 Vitamin E is a free radical scavenger and an emollient too. Tocopherols and phenolics, which account for 59% of the 	[87] [88]
<i>Sesamum indicum</i> (sesame) oils			antioxidant effects.	
<i>Cucurbita pepo</i> (pumpkin) seed oil.				
Tomato (Solanum lycopersicum)	Fruit extract	Lycopene	Lycopene scavenges lipid radicals, reduces lipid peroxidation, and prevents erythema caused by UV radiation on the skin. Lycopene may reduce the damaging effect which UV light can have on the skin and can boost protection against both the short term (sunburn) and cumulative effects of sun exposure (cancer)	[89-91]
Pomegranate (Punica granatum)	Fruits	Ellagitannins and anthocyanins.	Applying sunscreen treatments to pomegranate fruit on the degree of sunburn damage and the effect of maturity and sunburn on the internal antioxidant concentration of the juice.	[92,93]
Cucumber (Cucumis	fruits	ascorbic acid	It also helps remove dead skin cells and tightens skin.	[94,95]
sativus)		(vitamin C) and caffeic acid,	Cucumbers soothe skin irritations, prevent water retention and are rich in water, fiber and beneficial minerals.	
Indian Beech Tree	Leaves extract	antioxidants	The absorption spectra of various	[96]
			solvent extracts of this plant were measured using UV visible Spectrophotomete. The aqueous and methanol extracts were found to be highly effective in UVB region and moderately effective in UVA region.	
African tulip tree (Spathodeacamp anulata)	bark	antioxidants	The ability of extract to absorb UV radiation and hence proved its UV protection ability. This plant makes it as a better and safe alternative to harmful chemical sunscreens	[97]

Amino acids				
Aloe Vera	Leaves	AMINO ACID-Leucine, Isoleucine, Lysine, Methionine, Phenylalanin, Threonine, Valin, Tryptophan. ANTHRAQUINONES- Chrysophanoic Acid, Emodine. ENZYME-Catalase.	Aloe Vera is a unique and effective moisturizer, and work as a healing agent for the skin.	[98] [23]
Caprylhydroxamic acid	Liquid	Caprylohydroxamic Acid or Octano-hydroxamic Acid	 It's a gentle preservative that ensures product safety and longevity use. Caprylhydroxamic acid in combination with caprylyl glycol and glycerin to provide gentle, broad spectrum antimicrobial preservation. 	
Porphyra (Bangiales, Rhodophyta)	Edible seaweed	Vitamin B12, Amino-acid	Daily UV protective care - Sun care - Anti-photo-aging care.	[99]
Lipids				
Avocado (Persea Americana)	Fruit	Linoleic acid, Oleic acid, Palmitic acid, Omega-3 fatty acids and Vitamins	1. Avocado oil is very easily absorbed by the human skin, keeping it firm and smooth.	[100]
		A, D, and Beta Carotene, Lecithin.	2. Avocados may help to protect the skin from harmful UV radiation.	
Borage (Borago officinalis)	Seed	Borage oil, gamma-linoleic acid (GLA)	1. Borage oil stimulates skin cell activity and encourages skin regeneration.	[101]
			2.Borage penetrates the skin easily and benefits all types of skin, particularly dry, dehydrated, mature, or prematurely aging skin3. Treat all kinds of skin inflammation including	
			Eczema, dermatitis, psoriasis and rosacea.	
Evening primrose oil (Oenothera biennis)	seed	gamma-linolenic acid (GLA)	 Evening primrose skin oil discourages dry skin and premature aging of the skin It soothes skin problems and inflammation. 	[101]
Soybeans (Glycine max)	nuts	fatty acids, protein,	Used topically on the skin, soybean oil	[91]
		lecithin,	is a cost-effective moisturizer compared to other oils and has a natural SPF of 10	[101]
Glycosides				
Licorice (Glycyrrhiza glabra)	Root extract	Methyl and methyl anthranilate	The Anthranilate are considered to be a photostable (non-degradable upon exposure to UV) class of sunscreens due to the intramolecular hydrogen bonding facilitated by the <i>ortho</i> position of the NH_2 group with respect to the ester substituent	[102] [103]
Resins				
Turmeric (<i>Curcuma longa</i>)	Rhizome	Curcumin (diferuloylmethane), polyphenolic compounds, curcuminoids, demethoxycurcumin	 Curcumin can prevent UV irradiation-induced apoptotic changes in human epidermoid carcinoma A431 cells. Curcumin possesses anti-inflammatory, antitumoral, and antioxidant properties. 	[104] [25]
Other				
Jasmine (Jasminum officinale)	flowers	Methyl and methyl anthranilate	The Anthranilate are considered to be a photostable (non-degradable upon exposure to UV) class of sunscreens due to the intramolecular hydrogen bonding facilitated by the <i>ortho</i> position of the NH_2 group with respect to the ester substituent	[105] [106]
Saffron (Crocus sativus)	powder	homosalate	Saffron can be used as a natural UV absorbing agent	[107]

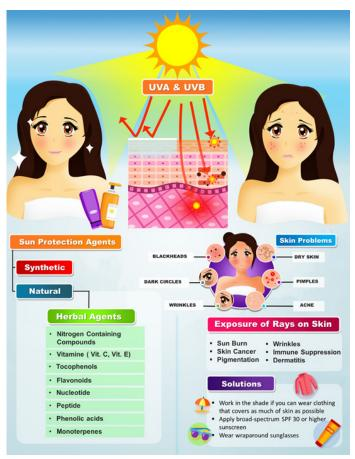


Figure 1: Depicting an overview on harmful effects of UV radiations and ways of protection including herbal agents as sun screening agents.

and the crude extract were incorporated in a gel-based sun protective formulation and analysed for the SPF. Oral administration of selenium, alpha-tocopherol, lycopeneand β carotenehas demonstrated reduced lipid peroxidation, erythema and formation of sunburn cell on induction by UV rays.^[48] Carotenoid like zeaxanthin/ b- carotene/ canthaxanthin extracted from the thermotolerant genera synechocystis, pevalekii is screened for production of UV protective compound and their role in skin protection.^[49] Juglone are made from fresh shell of English walnut, Juglans regia. Juglone is predominantly used as a self-tanning agent apart from its sunscreen potential and have antioxidant property.^[50] The chemical structure of terpenoids containing compounds as shown in Figure 3.

Antioxidants

Many phytochemical sunscreen acts as antioxidants including Vitamin C and E, green tea polyphenols and silymarin. Vitamin C (as shown in Figure 4) protects against UV damage, which result in sunburn and erythema. Vitamin E also has many protective action like decreasing immunosuppression, photoaging g, erythema and photo carcinogenesis.^[9] Amla is a fruit extract (1-O-Galloyl- β -D-glucose (β -Glucogallin), β -Glucogallin) have photoprotection efficacy due to its inhibitory effect on ultraviolet radiation.^[51] It contains β -glucogallin so significantly responsible for the photoprotection efficacy and have strong antioxidant activities against the UV penetration and anti-aging.^[51]

Resveratrol- Belongs to qualify polyphenolic compounds. It is fat soluble and shows anti- mutagen and antioxidant properties and also shows antiageing properties. It is mainly found in wine, grape skin, berries juice

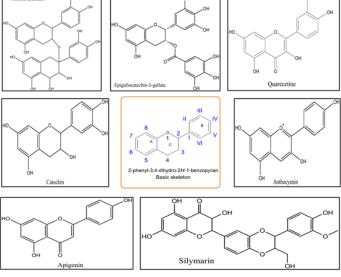


Figure 2: Chemical structure of flavonoids derivatives.

and peanut products. It is very abundant in the roots of weed *Polygonum cuspidatum* and also in leaves of *Veratrum grandiflorum*. Resveratrol also delay the skin tumerogenesis and inhibit the UVB induced tumour incidence. It also induces the human promyelocytic leukemia cell differentiation.^[23]

Ascorbic acid- this is also known as vitamin C. Ascorbic acid helps in adding protection against acute UVB damage. So it is also used in sunscreen for better protection and also sold as a dietary supplement. Also function as an antioxidant. Some salt like ascorbate salt and sodium ascorbate are need in dietary supplement. Deficiency of vitamin C can lead to impaired collagen synthesis.^[52]

Lycopene - It is a plant nutrient with antioxidant properties mainly found in red and pink fruits like tomatoes, pink grapefruit, watermelons. Lycopene linked to heart healthy properties. Test tube study showed that lycopene slows down the growth of breast cancer by limiting tumor growth.^[53]

Lipids

Lipids are a various and prominent group of natural biological compounds and also found in animal, plants and micro organisms.it is present in cosmetic formulation to be applied to skin or protect the skin and enhance the body appearance,^[54] create a protection barriers on the skin from harmful external substance and also help to it keep soft and hydrated.[55] The major natural ingredients present are lipids plant oil and fatty acids. Plant oil such as Avocado oil (Persea americana), Borage oil (Borago officinalis), Evening primrose oil (Oenothera biennis), Soybeans oil (Glycine max). Avocado oil carry main major constituents like Linoleic acid, Oleic acid, Palmitic acid, Omega-3 fatty acids and Vitamins A, D, and Beta Carotene,^[56] Lecithin. The action of Avocado oil herbal formulation is that it is very easily absorbed by the human skin, keeping it firm and smooth and also avocados may help to protect the skin from harmful UV radiation. Borage oil carry main constituents that is gamma-linoleic acid (GLA). Borage oil has various application in skin formulations. It boosts regeneration of skin and also rouses cell activity. It deeply enters to the skin and therefore helpful for preventing inflammation including Eczema, dermatitis, psoriasis and rosacea in different skin types including, dehydrated, dry, prematurely aging and mature skin. Evening primrose oil also contain GLA as active constituent. ^[23] Evening primrose oil used in the herbal formulation as it diminishes

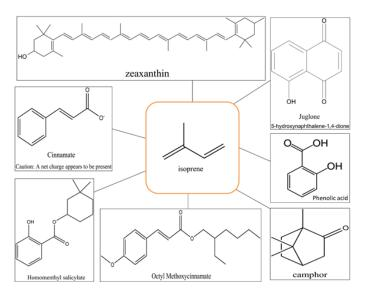


Figure 3: The chemical structure of terpenoids having sun screening property.

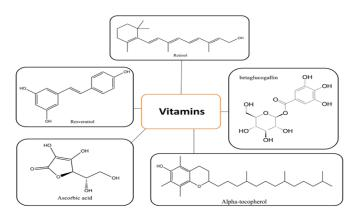


Figure 4: Potential vitamins having anti-oxidant and sun screening property.

premature aging of the skin and dryness. It soothes skin problems and reduces inflammation.^[57] Fatty acid derives oil such as Soybeans (*Glycine max*) carry main constituents such as fatty acids, protein, and lecithin, and are topically applied on the skin. The soybean oil act as cost effective moisturiser and has sun blocking potential (SPF 10).^[58]

Amino acid

The ultraviolet protecting system of lower marine organism and plants have cutaneous photochemical barrier that in human comprises of photo screen (pheomelanin, melatonin and some aromatic amino acids) and photo-sensitisers such as purines, and pyrimidines, retinoic acid, porphyrins, haemoglobin, eumelanin flavin and aromatic amino acids such as tryptophan and its analogues.^[59]

Glycosides

Glycosides like avobenzone act as sun blocker. It blocks the UVA I and UVA II and UVB wavelength and limiting the impact of sun exposure on the skin. It is also safe in terms of toxicity, but avobenzone only provide 30 minutes of protection in the sun because it breaks down quickly.^[21]

Anthraquinone Glycosides: There are naturally occurring phenolic compound based on the anthraquinone skeleton. Mainly anthraquinone glycosides are used in the production of hydrogen peroxide and derivatives of 9-10 anthraquinone include drug like antimalarial,

antineoplastic used in the treatment of cancer like pixantrone. Natural anthraquinone also shows laxative effect.^[60]

Liquorice (*Glycyrrhiza glabra*): The extract of *G. glabra* and its main constituents has various potential activities also useful in cosmetic herbal formulation and dermatological products.^[61] Glabridin, glycyrrhizin is a major constituent of liquorice that contain many properties and potentially beneficial in cosmeceutical formulation. The Glabridin acts as an anti-inflammatory, antioxidants and skin whitening agents. The root extract of *G. glabra* protect the skin against oxidative stress injuries.^[62]

FUTURE PERSPECTIVE

The exposure to harmful radiations may lead to many skin diseases including skin cancer. The ideal sun screen should be cheaper, effective, safe and should have tendency to block UV rays. With the use of synthetic chemicals (oxybenzone, Octinoxate, Homosalate, nanoparticles, amino benzoic acid, Oxylisadimate, padimate O, roxadimate etc) for the protection of radiations, may led to other toxic effects such as contact allergies, endocrine disruption, photoallergies, melanoma, reproductive toxicity, skin irritation, hormonal disruption etc. Therefore, nowadays the use of herbal sunscreen formulation is rapidly replacing the fashionable sunscreen with harmful effects. Hence moving on with the idea with natural ingredients and metabolites of plant because they have the ability to protect themselves from UV radiations due to the presence of active pharmacophores such as antioxidants, lipids, vitamins, terpenoids, flavonoids, lipids, resins, phenolic acid, amino acid, and enzymes etc. Therefore, present study reveals the potential of natural plant constituents and their effects against UV induced sun burns, cancers etc. The discovery of newer naturally derived sunscreens requires further intensive work by researchers. Therefore, the present paper may be helpful for the researchers and scientists to discover and formulate newer plant derived chemicals with sun protection activity with a target of minimum cost and high efficacy.

ACKNOWLEDGEMENT

We are thankful to Apeejay Stya and Svran Group for financial assistance towards publication of this paper.

CONFLICT OF INTEREST

The authors declare no conflict of interest, financial or otherwise.

ABBREVIATIONS

UV: Ultra violet; **WHO:** World Health Organisation; **SPF:** Sun Protection Factor; **FDA:** Food and Drug Administration; **IUPAC:** International Union of Pure and Applied Chemistry.

REFERENCES

- Gallay C, Dumont S, Kherad O. Effectiveness of sunscreen against melanoma. Rev Med Suisse. 2019;15(635):198-201.
- Maglio GD, Paz M, Leoni J. Sunlight effects on immune system: Is there something else in addition to UV-induced immunosuppression?. Bio Med Research International. 2016;2016.
- Pääkkonen R, Korpinen L, Gobba F. Examples of UV Measurements under 400 kV Powerlines in Finland. PIERS Proceedings; 2013.
- Latha M, Martis J, Shobha V, Shinde RS, Bangera S, Krishnankutty B, et al. Sunscreening agents: A review. The Journal of Clinical and Aesthetic Dermatology. 2013;6(1):16.
- Gonzaga ER. Role of UV light in photodamage, skin aging, and skin cancer. American Journal of Clinical Dermatology. 2009;10(1):19-24.
- Saladi RN, Persaud AN. The causes of skin cancer: A comprehensive review. Drugs of Today. 2005;41(1):37-54.
- 7. Puizina-Ivic N. Skin aging. Acta Dermatovenerologica Alpina Panonica Et Adriatica. 2008;17(2):47.

- Jansen R, Wang SQ, Burnett M, Osterwalder U, Lim HW. Photoprotection: part I. Photoprotection by naturally occurring, physical, and systemic agents. Journal of the American Academy of Dermatology. 2013;69(6):853.e1-12.
- 9. Gabros S, Zito PM. Sunscreens and Photoprotection. StatPearls: StatPearls Publishing. 2019.
- Sarma P, Kumar H, Medhi B. Cosmetovigilance in India: Need of the day. Indian Journal of Pharmacology. 2017;49(5):341.
- Serpone N, Dondi D, Albini A. Inorganic and organic UV filters: Their role and efficacy in sunscreens and suncare products. Inorganica Chimica Acta. 2007;360(3):794-802.
- Donglikar MM, Deore SL. Sunscreens: A review. Pharmacognosy Journals. 2016;8(3).
- Dutra EA, Kedor-Hackmann ERM, Santoro MIRM. Determination of sun protection factor (SPF) of sunscreens by ultraviolet spectrophotometry. Revista Brasileira de Ciências Farmacêuticas. 2004;40(3):381-5.
- 14. Diffey B. Has the sun protection factor had its day?. Bmj. 2000;320(7228):176-7.
- Wang SQ, Xu H, Stanfield JW, Osterwalder U, Herzog B. Comparison of ultraviolet A light protection standards in the United States and European Union through *in vitro* measurements of commercially available sunscreens. Journal of the American Academy of Dermatology. 2017;77(1):42-7.
- Young A, Narbutt J, Harrison G, Lawrence K, Bell M, O'Connor C, *et al.* Optimal sunscreen use, during a sun holiday with a very high ultraviolet index, allows vitamin D synthesis without sunburn. British Journal of Dermatology. 2019;181(5):1052-62.
- Sayre RM, Desrochers DL, Wilson CJ, Marlowe E. Skin type, minimal erythema dose (MED), and sunlight acclimatization. Journal of the American Academy of Dermatology. 1981;5(4):439-43.
- Osterwalder U, Herzog B. Sun protection factors: World wide confusion. British Journal of Dermatology. 2009;161:13-24.
- Gasparro FP, Mitchnick M, Nash JF. A review of sunscreen safety and efficacy. Photochemistry and Photobiology. 1998;68(3):243-56.
- 20. Shusterove L, Romero J. The Importance of Coral Reefs and How to Ensure Their Longevity, a One Health Approach. 2020.
- Jangde R, Daharwal S. Herbal sunscreen: An overview. Research Journal of Topical and Cosmetic Sciences. 2011;2(2):35-9.
- Rabinovich L, Kazlouskaya V. Herbal sun protection agents: Human studies. Clinics in Dermatology. 2018;36(3):369-75.
- Korać RR, Khambholja KM. Potential of herbs in skin protection from ultraviolet radiation. Pharmacognosy Reviews. 2011;5(10):164.
- Tungmunnithum D, Thongboonyou A, Pholboon A, Yangsabai A. Flavonoids and other phenolic compounds from medicinal plants for pharmaceutical and medical aspects: An overview. Medicines. 2018;5(3):93.
- Saraf S, Kaur C. Phytoconstituents as photoprotective novel cosmetic formulations. Pharmacognosy Reviews. 2010;4(7):1.
- Ichihashi M, Ando H, Yoshida M, Niki Y, Matsui M. Photoaging of the skin. Anti-Aging Medicine. 2009;6(6):46-59.
- Langton A, Sherratt M, Griffiths C, Watson R. A new wrinkle on old skin: the role of elastic fibres in skin ageing. International Journal of Cosmetic Science. 2010;32(5):330-9.
- Stallings AF, Lupo MP. Practical uses of botanicals in skin care. The Journal of Clinical and Aesthetic Dermatology. 2009;2(1):36.
- Nunes AR, Vieira ÍG, Queiroz DB, Leal ALAB, Morais MS, Muniz DF, et al. Use of flavonoids and cinnamates, the main photoprotectors with natural origin. Advances in pharmacological sciences. 2018;2018.
- Harborne JB. Flavonoids and the evolution of the angiosperms. Biochemical Systematics and Ecology. 1977;5(1):7-22.
- Havsteen BH. The biochemistry and medical significance of the flavonoids. Pharmacology and therapeutics. 2002;96(2-3):67-202.
- Karak P. Biological activities of flavonoids: An overview. International Journal of Pharmaceutical Sciences and Research. 2019;10(4):1567-74.
- Panche A, Diwan A, Chandra S. Flavonoids: An overview. Journal of nutritional Science. 2016;5.
- Muniandy P. Effects of tea (*Camellia sinensis*) on antioxidant potential and fermentation characteristics of yogurt/Premalatha A/P Muniandy: University of Malaya; 2014.
- Li Y, Yao J, Han C, Yang J, Chaudhry MT, Wang S, et al. Quercetin, inflammation and immunity. Nutrients. 2016;8(3):167.
- 36. Kelly GS. Quercetin. Alternative Medicine Review. 2011;16(2):172-95.
- Poquet L. Metabolism and Effects of Dietary Phenolic Acids: University of Surrey (United Kingdom); 2008.
- Duke JA. The green pharmacy: New discoveries in herbal remedies for common diseases and conditions from the world's foremost authority on healing herbs: Rodale; 1997.
- Corchete P. Silybum marianum (L.) Gaertn: The source of silymarin. Bioactive molecules and medicinal plants: Springer. 2008;123-48.
- Vostálová J, Tinková E, Biedermann D, Kosina P, Ulrichová J, Rajnochová Svobodová A. Skin protective activity of silymarin and its flavonolignans.

Molecules. 2019;24(6):1022.

- Yermakov AI, Khlaifat AL, Qutob H, Abramovich RA, Khomyakov YY. Characteristics of the GC-MS mass spectra of terpenoids (C10H16). Chem Sci J. 2010;7:1-10.
- Paduch R, Kandefer-Szerszeń M, Trytek M, Fiedurek J. Terpenes: Substances useful in human healthcare. Archivum immunologiae et therapiae experimentalis. 2007;55(5):315-27.
- Janocha S, Schmitz D, Bernhardt R. Terpene hydroxylation with microbial cytochrome P450 monooxygenases. Biotechnology of isoprenoids. 2015;215-50.
- Yoder RA, Johnston JN. A case study in biomimetic total synthesis: Polyolefin carbocyclizations to terpenes and steroids. Chemical Reviews. 2005;105(12):4730-56.
- Shuab R, Lone R, Koul K. Cinnamate and cinnamate derivatives in plants. Acta Physiologiae Plantarum. 2016;38(3):64.
- Morliere P, Avice O, Melo TSE, Dubertret L, Giraud M, Santus R. A study of the photochemical properties of some cinnamate sunscreens by steady state and laser flash photolysis. Photochemistry and Photobiology. 1982;36(4):395-9.
- Tan EM, Hilbers M, Buma WJ. Excited-state dynamics of isolated and microsolvated cinnamate-based UV-B sunscreens. The Journal oF Physical Chemistry Letters. 2014;5(14):2464-8.
- Costantino L, Albasini A, Rastelli G, Benvenuti S. Activity of polyphenolic crude extracts as scavangers of superoxide radicals and inhibitors of xanthine oxidase. Planta Medica. 1992;58(04):342-4.
- Venil CK, Dufossé L, Renuka Devi P. Bacterial pigments: Sustainable compounds with market potential for pharma and food industry. Frontiers in Sustainable Food Systems. 2020;4:100.
- Pal RS, Pal Y, Saraswat N, Wal P, Wal A. Current Review on Herbs for Derma Care. The Open Dermatology Journal. 2019;13(1).
- Majeed M, Bhat B, Anand TS. Inhibition of UV induced adversaries by β-glucogallin from Amla (*Emblica officinalis* Gaertn.) fruits. Indian J Nat Prod Resour. 2010;1(4):462-5.
- Farris PK. Cosmeceutical vitamins: Vitamin C. Cosmeceuticals E-Book: Procedures in Cosmetic Dermatology Series. 2014;37.
- Xianquan S, Shi J, Kakuda Y, Yueming J. Stability of lycopene during food processing and storage. Journal of Medicinal Food. 2005;8(4):413-22.
- Vieira MV, Pastrana LM, Fuciños P. Microalgae Encapsulation Systems for Food, Pharmaceutical and Cosmetics Applications. Marine Drugs. 2020;18(12):644.
- 55. Krist S. Vegetable Fats and Oils: Springer Nature. 2020.
- Dubois V, Breton S, Linder M, Fanni J, Parmentier M. Fatty acid profiles of 80 vegetable oils with regard to their nutritional potential. European Journal of Lipid Science and Technology. 2007;109(7):710-32.
- Jondhale RS, Mahajan VR, Prasad PD. Potential of Herbs in Skin-Care. Research Journal of Topical and Cosmetic Sciences. 2013;4(2):67-72.
- 58. Dugast MI. Anti-Aging Secrets: Strategic Book Publishing. 2011.
- Lawrence KP, Long PF, Young AR. Mycosporine-like amino acids for skin photoprotection. Current Medicinal Chemistry. 2018;25(40):5512-27.
- Li Y, Jiang JG. Health functions and structure–activity relationships of natural anthraquinones from plants. Food and Function. 2018;9(12):6063-80.
- Asl MN, Hosseinzadeh H. Review of pharmacological effects of Glycyrrhiza sp. and its bioactive compounds. Phytotherapy Research: An International Journal Devoted to Pharmacological and Toxicological Evaluation of Natural Product Derivatives. 2008;22(6):709-24.
- Simmler C, Pauli GF, Chen SN. Phytochemistry and biological properties of glabridin. Fitoterapia. 2013;90:160-84.
- Kumpati GS. TEVAR for Uncomplicated Acute Type B Aortic Dissection: What is Success?. Journal of Vascular Medicine and Surgery. 2013.
- Svobodová A, Psotová J, Walterová D. Natural phenolics in the prevention of UVinduced skin damage: A review. Biomed Pap Med Fac Univ Palacky Olomouc Czech Repub. 2003;147(2):137-45.
- OyetakinWhite P, Tribout H, Baron E. Protective mechanisms of green tea polyphenols in skin. Oxidative Medicine and Cellular Longevity. 2012;2012.
- Sadick N, Cohen JL, Hirsch RJ. Aesthetic Rejuvenation: A Regional Approach: McGraw Hill. 2009.
- Limsuwan T, Amnuikit T. Effect of Grape Seed Extract in Sunscreen Lotion on Sun Protection Factor (SPF) Determined by in Vitro Method. Proceedings of the 6th International Conference on Bioinformatics and Biomedical Science. 2017.
- Yarovaya L, Khunkitti W. Effect of Grape Seed Extract as a Sunscreening Booster. 2019.
- Baliga MS, Dsouza JJ. Amla (*Emblica officinalis* Gaertn), a wonder berry in the treatment and prevention of cancer. European Journal of Cancer Prevention. 2011;20(3):225-39.
- Katiyar SK, Korman NJ, Mukhtar H, Agarwal R. Protective effects of silymarin against photocarcinogenesis in a mouse skin model. Journal of the National Cancer Institute. 1997;89(8):556-65.
- Dweck AC. Natural ingredients for colouring and styling. International Journal of Cosmetic Science. 2002;24(5):287-302.

- 72. Giacomoni PU. Sun protection in man: Elsevier; 2001.
- Suryati HN, Dachriyanus MNHL. Characterization antibacterial constituent from *Ficus deltoideus* Jack leaves *Karakterisasi konstituen* antibakteri dari daun *Ficus deltoideus* Jack. Majalah Farmasi Indonesia. 2010;21(2010).
- Arbie S, Sugihartini N, Wahyuningsih I. Formulasi krim m/a dengan variasi Konsentrasi ekstrak buah pepaya (*Carica papaya* I.) Menggunakan emulgator asam stearat dan trietanolamin. Media Farmasi. 2020;16(1):97-104.
- Carini M, Aldini G, Orioli M, Facino RM. Antioxidant and photoprotective activity of a lipophilic extract containing neolignans from *Krameria triandra* roots. Planta Medica. 2002;68(03):193-7.
- Patel NP, Highton A, Moy RL. Properties of topical sunscreen formulations: A review. The Journal of dermatologic surgery and oncology. 1992 Apr;18(4):316-20.
- Mills C, Cleary BV, Walsh JJ, Gilmer JF. Inhibition of acetylcholinesterase by tea tree oil. Journal of Pharmacy and Pharmacology. 2004;56(3):375-9.
- Dweck A. Comprehensive focus on natural dyes. Colour Cosmetics. 2009:57-69.
- Cosmulescu SN, Trandafir I, Achim G, Mihai B, Baciu A, Gruia M. Phenolics of green husk in mature walnut fruits. Notulae Botanicae Horti Agrobotanici Cluj-Napoca. 2010;38(1):53-6.
- Darr D, Dunstonz S, Faust H, Pinnell S. Effectiveness of Antioxidants (Vitamin C and E) With and. Acta Derm Vcnereol. 1996;76:264-8.
- Ren S, Lien EJ. Natural products and their derivatives as cancer chemopreventive agents. Progress in Drug Research/Fortschritte der Arzneimittelforschung/ Progrès des recherches pharmaceutiques: Springer. 1997;147-71.
- Ndiaye M, Philippe C, Mukhtar H, Ahmad N. The grape antioxidant resveratrol for skin disorders: Promise, prospects, and challenges. Archives of Biochemistry and Biophysics. 2011;508(2):164-70.
- Sunde R, Bowman B, Russell R. Present knowledge in nutrition. Washington, DC, ILSI. 2006.
- Trumbo P, Yates AA, Schlicker S, Poos M. Dietary reference intakes: Vitamin A, vitamin K, arsenic, boron, chromium, copper, iodine, iron, manganese, molybdenum, nickel, silicon, vanadium, and zinc. Journal of the Academy of Nutrition and Dietetics. 2001;101(3):294.
- Wang SQ, Dusza SW, Lim HW. Safety of retinyl palmitate in sunscreens: A critical analysis. Journal of the American Academy of Dermatology. 2010;63(5):903-6.
- Fryer MJ. Evidence for the photoprotective effects of vitamin E. Photochemistry and Photobiology. 1993;58(2):304-12.
- Dayan N. Skin aging handbook: An integrated approach to biochemistry and product development: William Andrew. 2008.
- 88. Bensouilah J, Buck P. Aromadermatology: Aromatherapy in the treatment and care of common skin conditions: Radcliffe Publishing. 2006.
- 89. Sahasrabuddhe SH. Lycopene-An Antioxidant. Pharma Times. 2011;43(12):13-5.
- Stahl W, Heinrich U, Aust O, Tronnier H, Sies H. Lycopene-rich products and dietary photoprotection. Photochemical and Photobiological Sciences. 2006;5(2):238-42.
- Goswami PK, Samant M, Srivastava R. Natural sunscreen agents: A review. Sch Acad J Pharm. 2013;2(6):458-63.

- Basu A, Penugonda K. Pomegranate juice: A heart-healthy fruit juice. Nutrition Reviews. 2009;67(1):49-56.
- Weerakkody P, Jobling J, Infante MMV, Rogers G. The effect of maturity, sunburn and the application of sunscreens on the internal and external qualities of pomegranate fruit grown in Australia. Scientia horticulturae. 2010;124(1):57-61.
- Maheshwar G, Patil B, Dhumal P. Comparative sun protection factor determination of fresh fruits extract of Cucumber vs marketed cosmetic formulation. Research Journal of Pharmaceutical Biological and Chemical Sciences. 2010;1(3):55-9.
- Ashawat M, Saraf S. Comparative sun protection factor determination of fresh Aloe vera gel vs marketed formulation. Indian Journal of Pharmaceutical Education and Research. 2008;42(4):319-22.
- Shenoy PA, Khot SS, Chavan MC, Takawale JV, Singh S. Study of sunscreen activity of aqueous, methanol and acetone extracts of leaves of *Pongamia pinnata* (L.) pierre, fabaceae. International Journal of Green Pharmacy. 2010;4(4).
- Patil VV, Patil S, Kondawar M, Naikwade N, Magdum C. Study of methanolic extract of flower of *Spathodea campanulata* L. as an anti-solar. International Journal of Green Pharmacy (IJGP). 2009;3(3).
- 98. Barcroft A, Myskja A. Aloe vera: Nature's silent healer: Alasdair Aloe vera. 2003.
- Bhatia S, Sharma K, Namdeo AG, Chaugule B, Kavale M, Nanda S. Broadspectrum sun-protective action of Porphyra-334 derived from *Porphyra vietnamensis*. Pharmacognosy Research. 2010;2(1):45.
- 100. Swisher HE. Avocado oil. J Am Oil Chem Soc. 1988;65(11):1.
- Wilson R. Aromatherapy: Essential oils for vibrant health and beauty: Penguin; 2002.
- Jackson KM, DeLeon M, Verret CR, Harris WB. Dibenzoylmethane induces cell cycle deregulation in human prostate cancer cells. Cancer Letters. 2002;178(2):161-5.
- Schauder S, Ippen H. Photoallergic and allergic contact dermatitis from dibenzoylmethanes. Photo-dermatology. 1986;3(3):140-7.
- García-Bores A, Avila JG. Natural products: Molecular mechanisms in the photochemoprevention of skin cancer. Rev Latinoamer Quím. 2008;36:83-102.
- Villalobos-Hernandez J, Müller-Goymann C. *In vitro* erythemal UV-A protection factors of inorganic sunscreens distributed in aqueous media using carnauba wax–decyl oleate nanoparticles. European Journal of Pharmaceutics and Biopharmaceutics. 2007;65(1):122-5.
- 106. Rodrigues N, Cole-Filipiak N, Horbury M, Staniforth M, Karsili T, Peperstraete Y, *et al.* Photophysics of the sunscreen ingredient menthyl anthranilate and its precursor methyl anthranilate: A bottom-up approach to photoprotection. Journal of Photochemistry and Photobiology A: Chemistry. 2018;353:376-84.
- Golmohammadzadeh S, Jaafari MR, Hosseinzadeh H. Does saffron have antisolar and moisturizing effects?. Iranian Journal of Pharmaceutical Research: IJPR. 2010;9(2):133.

Cite this article: Mansuri R, Diwan A, Kumar H, Dangwal K, Yadav D. Potential of Natural Compounds as Sunscreen agents. Pharmacog Rev. 2021;15(29):47-56.